

Office of Planning & Research

Spring 2021

Fourteenth-Day Enrollment Report

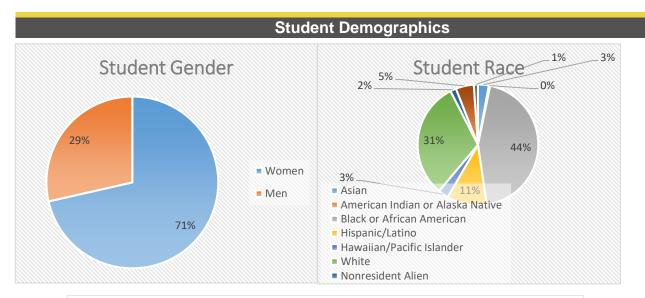


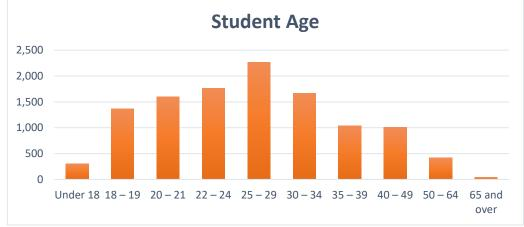
Prepared by the Office of Planning & Research 2/4/2021

Table of Contents

	page no.
Student Demographics Gender Ethnicity Age	1
General Statistics Full-time/Part-time Status Scheduled Credit Hours/ FTE's Campus	2
Enrollment by Admission Status	3
Enrollment by Classification	3
Enrollment by Division	4
Enrollment by Award	4
Enrollment by Course Location, SCH	5
Top Ten Most Popular Majors	6
College-wide Enrollment by Program	7

2/4/2021

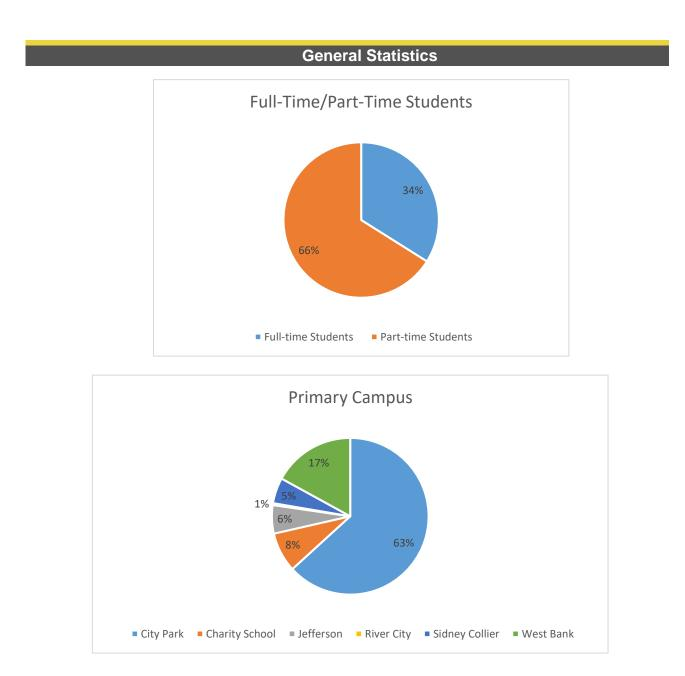




	Spring 2021		
Gender & Race	Number Percer		
Women	8,205	71%	
Men	3,279	29%	

Asian	333	3%
American Indian or		
Alaska Native	42	0%
Black or African American	5,100	44%
Hispanic/Latino	1,227	11%
Hawaiian/Pacific Islander	321	3%
White	3,598	31%
Nonresident Alien	181	2%
Two or More Races	556	5%
Race & Ethnicity Unknown	126	1%
Total	11,484	100%

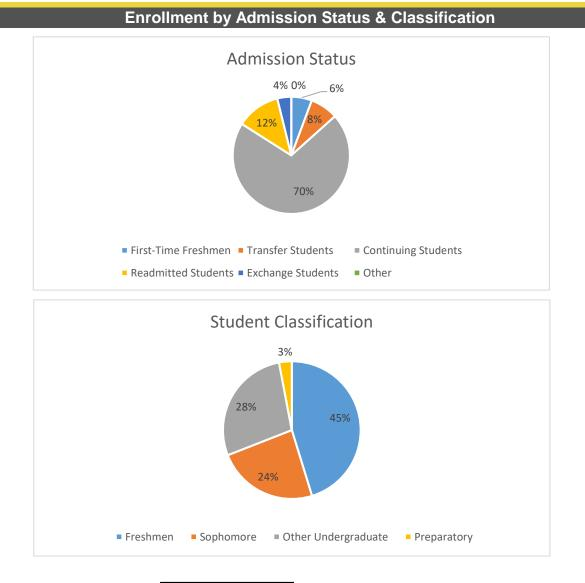
	Spring 2021		
Age	Number	Percent	
Under 18	307	3%	
18 – 19	1,368	12%	
20 – 21	1,604	14%	
22 – 24	1,768	15%	
25 – 29	2,268	20%	
30 – 34	1,665	14%	
35 – 39	1,038	9%	
40 – 49	1,010	9%	
50 – 64	415	4%	
65 and over	41	0%	
Total	11,484	100%	
Average Age	28.4		



	Spring 2021	
Full-Time/Part-Time Status	Number	Percent
Full-time Students	3,898	34%
Part-time Students	7,586	66%

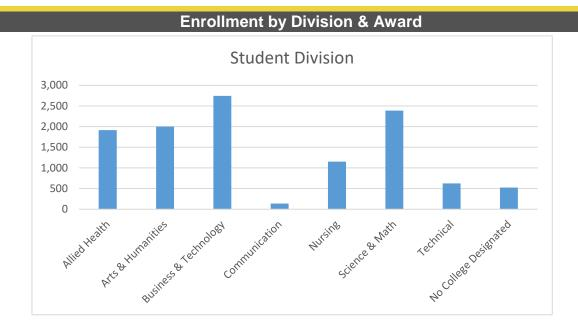
SCH	105,628	
FTE (based on 12 SCH)	8,802	
Total Credit Enrollment	11,484	100%

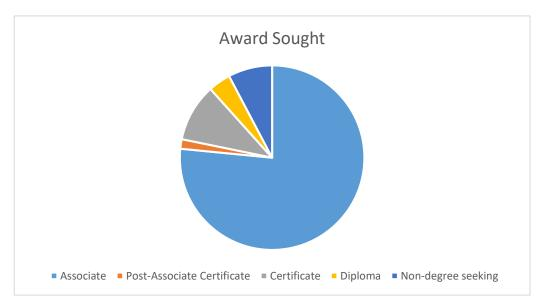
	Spring 2021			
Campus	Number	Number Percent		
City Park	7,261	63%		
Charity School	942	8%		
Jefferson	674	6%		
River City	44	0%		
Sidney Collier	609	5%		
West Bank	1,954	17%		
Enrollment	11,484	11,484 100%		



	Sprir	ng 2021
Admission Status	Number	Percent
First-Time Freshmen	653	6%
Transfer Students	882	8%
Continuing Students	8,113	71%
Readmitted Students	1,393	12%
Exchange Students	443	4%
Other	0	0%
Total	11.484	100%

	Spring 2021		
Classification	Number	Percent	
Freshmen	5,197	45%	
Sophomore	2,734	24%	
Other Undergraduate	3,210	28%	
Preparatory	343	3%	
Total	11,484	100%	

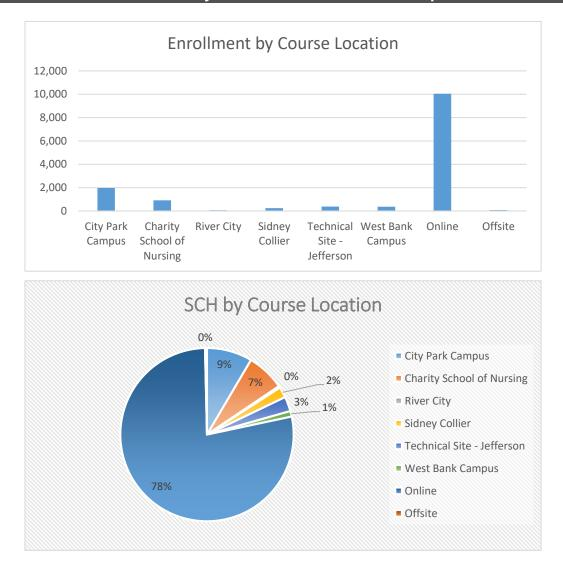




	Spring 2021		
Division	Number	Percent	
Allied Health	1,914	17%	
Arts & Humanities	1,999	17%	
Business & Technology	2,743	24%	
Communication	137	1%	
Nursing	1,152	10%	
Science & Math	2,387	21%	
Technical	627	5%	
No College Designated	525	5%	
College Total	11,484	100%	

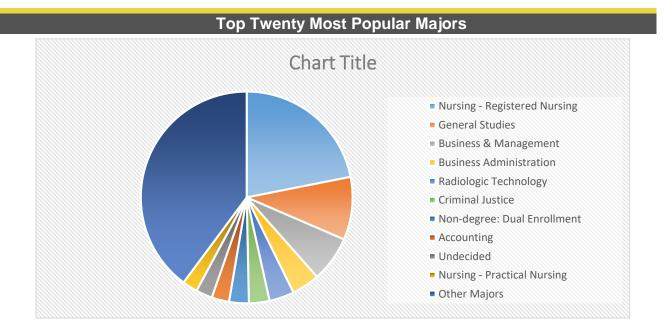
	Spring 2021		
Award	Number Percen		
Associate	8791	77%	
Post-Associate Certificate	191	2%	
Certificate	1164	10%	
Diploma	451	4%	
Non-degree seeking	887	8%	
College Total	11,484	100%	

Enrollment by Course Location/Class Campus



Spring 2021		Enrollment by Course Location		Course ation
Campus	Number	Percent	SCH	Percent
City Park Campus	1,971	14%	8,952	8%
Charity School of Nursing	918	7%	7,482	7%
River City	61	0%	346	0%
Sidney Collier	238	2%	2,087	2%
Technical Site - Jefferson	375	3%	2,893	3%
West Bank Campus	368	3%	1,094	1%
Online	10,044	72%	82,288	78%
Offsite	71	1%	390	0%
College Total	14,046	100%	105,532	100%

Note: Because students may enroll in courses at multiple locations, the combined figure exceeds the headcount.



Top Twenty Most Popular Majors	Spring 2021	
	Number	Percent
Nursing - Registered Nursing	2513	21.9%
General Studies	1102	9.6%
Business & Management	802	7.0%
Business Administration	490	4.3%
Radiologic Technology	437	3.8%
Criminal Justice	360	3.1%
Non-degree: Dual Enrollment	346	3.0%
Accounting	306	2.7%
Undecided	288	2.5%
Nursing - Practical Nursing	266	2.3%
Care & Development of Young Children	252	2.2%
Computer Information Tech	223	1.9%
Transfer Degree - A.S.	222	1.9%
Physical Therapy Assistant	212	1.8%
Transfer Degree - A.A.	201	1.8%
Non-degree Seeking, No Major	171	1.5%
Funeral Service Education	145	1.3%
Automotive Tech/Mech	136	1.2%
Visual Communications-Graphic Design	134	1.2%
Culinary Arts	128	1.1%
Other Majors	2,750	23.9%
Total	11,484	100%

College-wide Enrollment by Program

Programs of Study	
	Spring 2021
English as a Second Language - DE	74
English as a Second Language - N	8
Non-degree Seeking, No Major	171
Non-degree: Dual Enrollment	346
	288
Uncommitted Students	887
Application Programming	1
Business System Design	3
Cloud Computing	15
Computer Information Tech	223
Computer Network Tech	94
Information Security/Assurance	2
Information Tech Support	1
Web Site Design	15
Computer & Information Science	354
Barber-Styling	50
Cosmetology	85
Culinary Arts	128
Culinary Management	7
Entry Level Line Cook	5
Funeral Service Education	145
Pastry Arts	17
Personal & Culinary Services	437
Teaching Grades 1-5	127
Education	127
Archit/Design Construct Tech	62
AutoCAD	5
Civil & Construction Applied Engin	68
Design & Drafting Technology	45
Elect Engineering Technology	89
Electronics Service Technology	26
Instrumentation and Control	29
Engineering Technologies	324
American Sign Language Interp	63
Foreign Languages, Literatures	63
Care & Development of Young Chi	
Family & Consumer/Human Scie	252
Paralegal	6
Legal Professions & Studies	6

Programs of Study	
Programs of Study	Spring 2021
General Studies	1,102
Transfer Degree - A.A.	201
Transfer Degree - A.S.	222
Liberal Arts & Sciences, General	1,525
Science Laboratory Technology	40
Science Technologies/Technicia	40
Criminal Justice	360
Fire Science Technology	29
Homeland Security, Law Enforce	389
Carpentry	1
Electric Line Helper	5
Electrical Technology	0
Electrician: Commercial	49
Electrician: Residential	56
Electrician: Small Industrial	9
Marine/Maintenance Electrical Ap	1
Pipefitter Apprentice	0
Painter Apprentice	0
Residential Construction	29
Construction Trades	150
A+ Certification	2
AC: Certified HVAC Technician	51
AC: Master HVAC/R Technician	50
Automotive Tech/Mech	136
Computer Electronics Service	19
Industrial Maintenance Tech	7
Mechanic & Repair Technologies	265
Machine Tool Technology	13
Precision Machining	0
Sheetmetal Apprentice	0
Welding	85
Precision Production	98
Digital Photography	24
Interior Design	0
Kitchen and Bath Design	0
Visual Communications-Graphic D	134
Visual & Performing Arts	158

College-wide Enrollment by Program

Programs of Study	
	Spring 2021
Central Sterile Processing	1
Certified Nursing Assistant	7
Diagnostic Medical Sonography	124
Dialysis Technician	3
Dietary Manager	0
Dietetics Technician	0
Electrocardiographic (EKG) Tech	2
EMT - Basic	14
EMT - Paramedic	43
Health Information Technology	66
Massage Therapy	32
Medical Coding	81
Medical Laboratory Technician	93
Medical Registration Specialist	45
Nuclear Medicine Technology	26
Nursing - Practical Nursing	266
Nursing - Registered Nursing	2,513
Occupational Therapy Assistant	96
Ophthalmic Medical Assistant	7
Pharmacy Technician	97
Phlebotomy Technician	4
Physical Therapy Assistant	212
Polysomnographic Technology	13
Radiation Therapy	41
Radiologic Technology	437
Respiratory Care Technology	92
Surgical Technology	124
Veterinary Technology	118
Health Professions & Programs	4,557

Programs of Study	
r rograms or otduy	Spring 2021
Accounting	306
Accounting Office Assistant	29
Administrative Office Technology	0
Banking & Lending Assistant	6
Business & Management	802
Business Administration	490
Entrepreneurship	32
Hospitality Management	90
Human Resources	39
Logistics Technology	8
Quickbooks	1
Real Estate	48
Retail Management	1
Business, Management, Marketi	1,852
Total	11,484

Suggested Citation

Fourteenth-Day Enrollment Report Spring 2021, February 2021. (Office of Planning and Research), Delgado Community College, New Orleans.

Content Contact

Brian Auriti, MLIS Research Manager, Institutional Research baurit@dcc.edu

The Office of Planning and Research's staff provide the administration, faculty, and staff with data resources for use in decision making, assessment, and institutional effectiveness initiatives.

Additional resources

Statistical Reports in Docushare: http://docushare3.dcc.edu/docushare/dsweb/View/Collection-79

Office Webpage: http://www.dcc.edu/departments/ir/_